# IAG I-Line Armrest Cover Black Leather Arrow Grid Pattern for 2021+ Ford Bronco



Step 1/13



# IAG-ACC-F3081 IAG I-Line Armrest Cover Black Leather Arrow Grid Pattern for 2021+ Ford Bronco

#### Part# IAG-ACC-F3081

Congratulations on the purchase of your IAG I-Line Armrest Cover Black Leather Arrow Grid Pattern, and thank you for choosing IAG Off Road. These instructions are intended for users with basic mechanical skills. Professional installation is not required. The average installation time is approximately 10-15 minutes.

Video instructions can be found at the link below.

https://youtu.be/RF1s9iQM9Eg

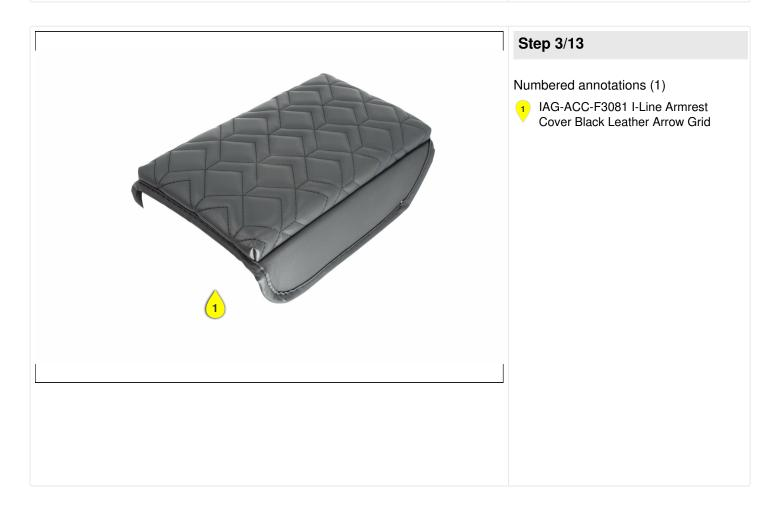
Step 2/13

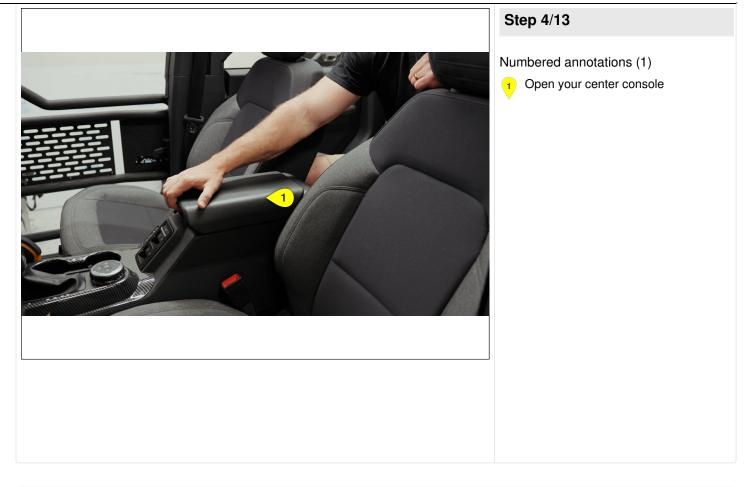


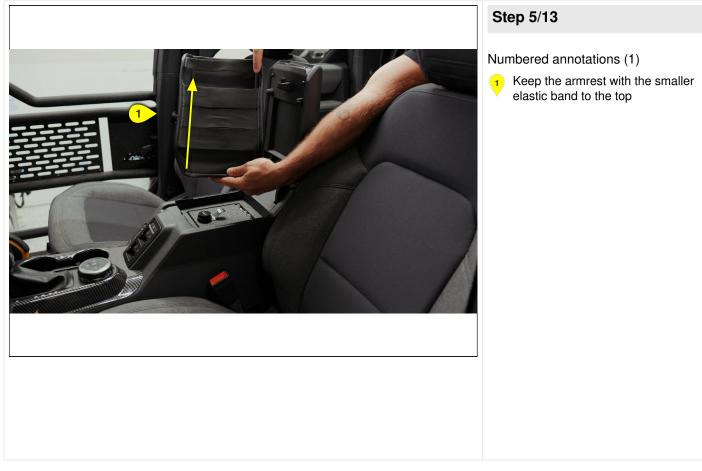
# IAG-ACC-F3081 IAG I-Line Armrest Cover Black Leather Arrow Grid Pattern for 2021+ Ford Bronco

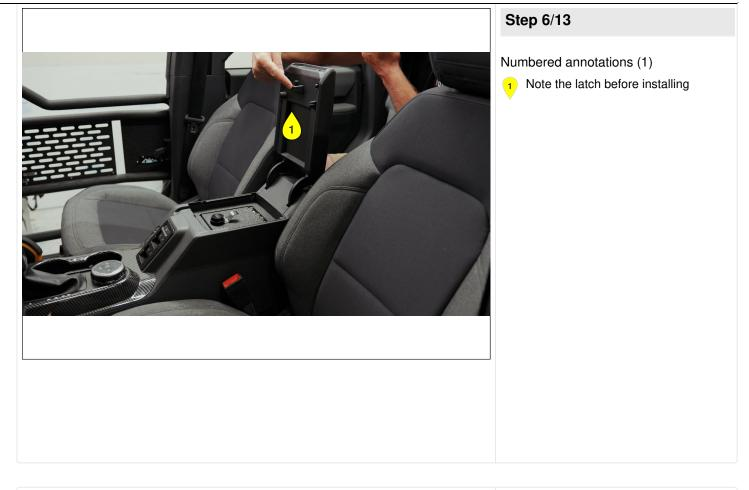
#### Part# IAG-ACC-F3081


**Tools Required For Installation:** 












## Step 7/13

Numbered annotations (1)

1 stretch the first of three (3) elastic bands as you slide the arm rest on

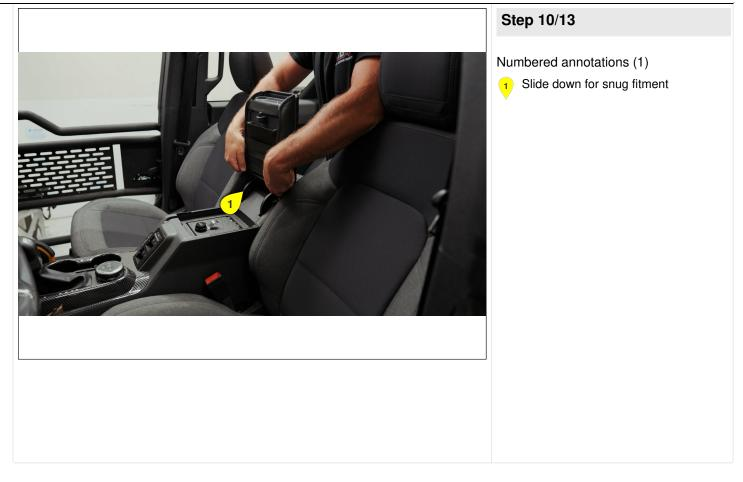



#### Step 8/13

Numbered annotations (1)

Going over the latch stop between the first and second elastic bands



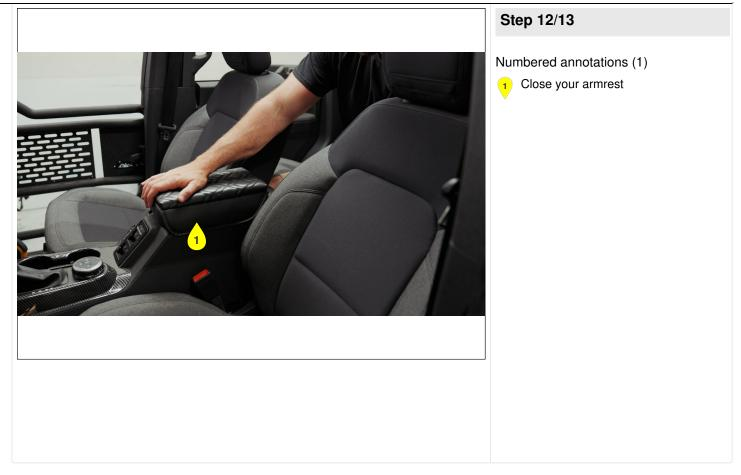





## Step 11/13

Numbered annotations (1)

Be sure to stop when the elastic band gets to the latch





## Step 13/13

Numbered annotations (1)

Enjoy your new IAG I-Line armrest cover