



IAG-ACC-F3062 IAG I-Line TPE Armrest Cover for 2021+ Ford Bronco

Part# IAG-ACC-F3062

Congratulations on the purchase of your IAG I-Line TPE Armrest Cover, and thank you for choosing IAG Off-Road. These instructions are intended for users with basic mechanical skills. Professional installation is not required. The average installation time is approximately 2-5 minutes.

Video instructions can be found at the link below.

https://youtu.be/ISGOgXg1cFg

Step 1/8

IAG OFF-ROAD 1/5



IAG-ACC-F3062 IAG I-Line TPE Armrest Cover for 2021+ Ford Bronco

Part# IAG-ACC-F3062

Tools Required For Installation:

None




Step 3/8

Step 2/8

Numbered annotations (1)

1 TPE Armrest


IAG OFF-ROAD 2/5



Step 4/8

Numbered annotations (1)

1 Open the armrest




Step 5/8

Numbered annotations (1)

Wrap the armrest cover around each side of the factory armrest Note the cut away is towards the front of the armrest


IAG OFF-ROAD 3/5



Step 6/8

Numbered annotations (1)

With the cut notch towards the front securely fit on to the bottom corners



Step 7/8

Numbered annotations (1)

Move to the other side and wrap the armrest around all corners

IAG OFF-ROAD 4/5



Step 8/8

Numbered annotations (1)

1 Enjoy your new armrest

IAG OFF-ROAD 5/5